LASERVET 3.0

LASER THERAPY

THE TREATMENT WITH LASERVET 3.0 ACCELERATES THE HEALING OF THE DAMAGED TISSUE AND IMPROVES CIRCULATION. LASERVET 3.0 CAN BE USED TO FACILITATE THE CICATRIZATION OF SKIN WOUNDS AND IT IS PARTICULARLY EFFECTIVE IN THE TREATMENT OF DIFFERENT MUSCULOSKELETAL PATHOLOGIES CHARACTERIZED BY INFLAMMATION AND PAIN. LASERTHERAPY ACCELERATES THE HEALING AND THE PAIN ELIMINATION WHEN USED ALONE AND ALSO TOGETHER WITH OTHER THERAPEUTIC MODALITIES.

SPECIFIC PROGRAMS FOR DOGS, CATS, HORSES, SMALL MAMMALS, REPTILES AND BIRDS

TECHNICAL FEATURES

Display Backlit. 2.6" Laser source Class 4 GaAlAs diode Peak power 3W ±20% Preset for wave length 808nm : Issue Pulsed and continuous Taraet area dimensions 11 mm Ø, optics Frequency Up to 10000Hz Power supply Mains and rechargeable battery Size

100x160x35 mm

Weight

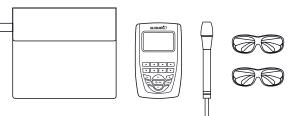
450 gr

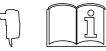
CE

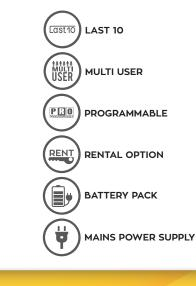


STANDARD EQUIPMENT

- ·1 Carrying case
- ·1 LASERVET 3. device
- · 1 Handpiece Black 808nm with 11 mm Ø, optics
- · 2 Protection glasses
- · 1 Power supply unit
- ·1 Operating manual










LASERVET 3.0

LASER THERAPY

MORE THAN 130 PROGRAMS FOR DOGS, CATS, HORSES, SMALL MAMMALS, REPTILES AND BIRDS. TREATMENTS INCLUDE PROTOCOLS FOR:

Muscle-skeletal injuries such as arthrosis, tendinopathies, contusions, bursisits, sprains, muscle strains, fractures, dysplasia, neuropathies etc. Pathologies of the integumentary system such as skin wounds, granulomas, sacculitis, perianal fistulas, pododermatitis, abrasions, etc.

Pathologies of other systems such as otitis, sinusitis, stomatitis etc.





0

(+39) 0438 7933

